# RTU32S

# **RTU32S Series – Small Compact Utility RTU**

## **Preliminary Data Sheet**

40270 v1.00 / June 3th, 2012









#### **INTRODUCTION**

Brodersen Small Compact RTU32S Series with RTU/PLC functionality.

The RTU32S series is based on an embedded 32-bit industrial platform providing flexible RTU functionality for smaller remote applications in the utility and infrastructure markets.

Physical communication interfaces includes LAN 10/100MBit/s, COM ports and USB ports. The RTU32S offers support for optional internal or external communication devices like data radios, GSM/GPRS/3G, Wi-Fi, dial-modems etc. makes it the perfect future proof solution for new application designs – also perfect for mounting in areas where there is no hardwired communication facilities.

The RTU32S has a flexible and open Windows CE Embedded Real Time Operating System combined with the STRATON PLC Runtime provides possibility to configure the RTU32S to almost any application with control, communication and safe data handling.

RTU32S support a variety of standard and open drivers such as Modbus, IEC61850, IEC60870 and DNP3. In addition it includes the fast and event based Binding protocol for communication between multiple RTU32S — a fast and reliable way to distribute time stamped data between any Brodersen RTU32s in the network.

The RTU32S has a web server configuration and RTU functions, control and communication is configured in the IEC61131 PLC development tool STRATON WorkBench.

RTU32S is supplied in a robust aluminum enclosure for DIN rail mounting and the measures of the module are (H) 80mm, (W) 226mm and (D) 80mm.

The RTU32S series is available in power supply configuration with 10.8-14.8VDC, 20-60VDC, 90-265

VAC/DC. UPS option is available through Brodersen external UPS power supply module UCS-58.

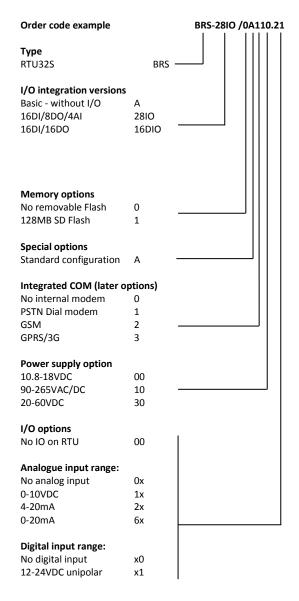
The RTU32S is available with a wide range of integrated I/O options – from 16IO to +100IOs. In addition it supports I/O expansion via the Brodersen I/O LocalBus.

#### **FEATURE LIST**

- Small Compact RTU with or without integrated I/O and communication device.
- Reliable Real Time Operating System.
- Communication Protocols Supported;
  - Full Modbus suite.
  - EN/IEC60870-5-101/103/104 Protocol.
  - o Full 61850 Suite incl. GOOSE.
  - DNP3 Suite.
  - Binding Global Distribution and Subscription of Event Based Time Stamped Variables.
- Communication interfaces; 1 x Ethernet and 2 x RS232 and 2-wire RS485 COM
- Integrated I/Os and I/O Expansion via Brodersen LocalBus
- Full EN/IEC61131 PLC runtime also used for special and flexible data manipulation.
- Wide range of power supply options
- Full remote management with configuration, programming and flexible distribution of all levels of software from and to RTUs on remote locations.



#### **VERSIONS / ORDERING CODES**



#### **TECHNICAL DESCRIPTION**

#### Software - General

RTU32S open Real Time Operating System is Windows CE Embedded 6. It offers access and support to a wide range of standard network protocols like TCP/IP, UDP, HTML, FTP, SNTP, SNMP, SMTP etc. Compared to other conventional Windows OS, the real time based Windows CE Embedded does support the capacity to handle the necessary priorities for fast PLC runtime execution and parallel multiple communication task handling.

#### Software - Basic Setup and Configuration



Basic configuration using Internet Browser connected to the integrated WebServer. Configuration include e.g. basic settings for network communication, I/O configuration and SNTP (time synchronization via Simple Network Management Protocol) etc.

The configuration also defines settings like APN, authentication, watchdog timing for using GPRS or 3G modems connected to USB interfaces – optionally integrated in the RTU32S.

Security in access and communication is supported via password protected access, built-in VPN Client (IPSec), encryption of data, firewall functions etc.

Full remote configuration and complete software update are possible via all communication interfaces.

#### Software – RTU Configuration and Programming

For special data manipulation, the internal PLC runtime can be programmed with the STRATON WorkBench that is the IEC61131 application developing tool. It supports all 5 languages; ST, FB, SFC, LD and IL.





All drivers and any even low level data manipulation are handled in the PLC program. STRATON PLC runtime is a very flexible and powerful tool to use in your application development. It includes features such as;

- Fieldbus and profile editor for simple and fast driver setup.
- Free variable definition of variable from simple Booleans to advance Structures.
- Free program language mix, full conversion features and program part prioritizing.
- Full Simulation and debugging functions.
- Large library of ready to use functions.
- Create your own User Defined Function Blocks in PLC language or C.

Full remote programming is possible via communication interfaces.

Brodersen provide tools and wizards to simplify and decrease total time of application development. These tools e.g. include a complete IEC60870 Driver Configuration Tool (IEC60870CONFIG) enabling setup of an IEC60870 driver in an Excel sheet in less than 30 minutes.

#### **Software - Communication Drivers**

RTU32S support a range of standard drivers;

- IEC60870-5-101 Slave including dial functions.
- IEC60870-5-103 Master.
- IEC60870-5-104 Server.
- I/O drivers for integrated I/O and LocalBus I/O Expansion.
- ModbusRTU Master and Slave.
- ModbusTCP Client and Server.
- ModbusASCII Drivers.
- Distributed event based Binding protocol for fast RTU to RTU communication.

#### Optional Drivers for RTU32S;

- IEC61850 Server incl. GOOSE
- IEC61850 Client
- DNP3 Server/Slave
- SNMP Agent

#### Software - I/O Drivers

RTU32S support dedicated I/O LocalBus drivers for integrated and Expansion I/O modules.

I/O Drivers includes direct I/O board definitions and variable profile assignment definitions.

#### Modem Control / Dial-up / Dial-in

Dial-up and dial-in functions are supported by the RTU32S. It is used for the integrated PSTN or GSM modem option – or externally connected modem to the serial port of the RTU32S. It can be used for any serial communication e.g. ModbusRTU and IEC60870 serial protocols.

#### Real-Time / Real-Time Clock

The WinCE real-time task is used for the application program execution. Time stamps and cyclic execution are also based on the WinCE real-time clock. Time stamps are reported in milliseconds. In order to achieve high time accuracy the clock has synchronization option with SNTP and special clock slave and master function for synchronization from RTU32 to RTU32 Series products.

### COM communication for NullModem, Radio and Leased Line modems

The RTU32S has implemented extended necessary data communication features for communication of ModbusRTU, serial EN/IEC60870-5-101 etc. over serial modems and converters. The features cover detailed handshake control with timing of RTS and CTS.

### 3G / GPRS Modem controlled directly by RTU32S (later available option)

The RTU32S support internal or external 3G/GPRS modem directly via USB Interface. Software is available to handles automatic connection to defined APN. And additional features as VPN Client are also available.

#### **Power supply options**

The RTU32S offers the following power supply options; 10.8-14.8VDC, 20-60VDC and 90-265VAC/DC. If battery backed UPS functions is required, Brodersen provide the UCS-58 UPS power supply for the RTU32S Series.

All power supply option provides IO Expansion bus power for up to 600mA@12VDC.

#### Other interfaces

The RTU32S has two USB ports for use for mouse, keyboard, Flash disc storage, Ethernet converters, modems etc.

When PSTN analogue dial modem is integrated, an RJ11 phone line connector is present for connecting to the phone line.



#### I/O CONFIGURATIONS

The RTU32S is designed for supporting a wide range of integrated IO configurations as well as the range of Brodersen external IO Expansion modules via LocalBus RJ45 connector.

In additional the RTU32S can be used with  $3^{rd}$  party distributed I/O via any of the supported drivers – e.g. ModbusTCP.

#### Integrated I/O options

The RTU32S is available in standard I/O configurations including 28IO and 16DIO (16DI+16DO). In addition the RTU32S can be expanded to support up to a larger number of I/O. See section Optional I/O Configuration for details.

#### I/O Expansion



RTU32S can be used with all existing UCL type Brodersen I/O Expansion modules. No programming or configuration is required — the RTU32S supports automatically I/O configuration of Brodersen I/O Expansion modules.

The LocalBus interface includes both the reliable and well proven IO communication bus and power supply for I/O Expansion modules. RTU32S can deliver up to 600mA@12VDC for IO modules.

Please see I/O Expansion selection guide for selecting your I/O modules.

# OPTIONAL I/O CONFIGURATIONS (later available)

The RTU32S Series offers flexible I/O combinations for higher quantity orders. Below please see list of optional example I/O configurations available in the RTU32S Series;

#### **DI** configurations

32DI - 32 opto isolated 1- wire digital inputs 10-30VDC.

**64DI** - 64 opto isolated 1-wiire digital inputs 10-30VDC.

**16DI** – 16 opto isolated 2-wire digital inputs 90-125VDC.

32DI - 32 opto isolated 2-wire digital inputs 90-125VDC.

#### **DO** configurations

**32DO** - 32 opto isolated digital outputs 10-30VDC.

64DO - 64 opto isolated digital outputs 10-30VDC.

#### Mixed DI/DO configurations

**32DIO** - 32 opto isolated 1- wire digital inputs 10-30VDC. and 32DO - 32 opto isolated digital outputs 10-30VDC.

#### Mixed I/O configurations

**24IO** – 16 opto isolated 1-wire inputs 10-30VDC, 4 relay outputs and 4 isolated analogue inputs 0-10V/0-20mA/ 4-20mA.

Default standard digital inputs are uni-polar 10-30VDC. Digital inputs can optionally be delivered in ranges such as 24-48VDC, 40-70VDC – in uni-polar or bi-polar configuration.

#### **INTEGRATED MODEMS (later available)**

The RTU32S Series offers optional integrated modem for remote communication. The modems supported are;

- Analogue line PSTN dial modem V32-V90.
- GSM tri-band data dial modem.
- GPRS/3G modem for online network communication.





#### **TECHNICAL SPECIFICATIONS**

**HARDWARE - BASICS** 

CPU: Nuvoton 32-bit W90P910 ARM9

200 MHz.

Memory: RAM: 64MB SDRAM.

NAND Flash: 128MB.

SD Card Flash disc - removable

(optional).

RTC: Integrated and battery backed RTC with

1 msec resolution.

Interfaces: 1 x LAN 10/100Mbps RJ45.

1 x RS232 with full HW handshake and up to 115.200baud - D-sub 9 pin. 1 x RS232 up to 115.200baud -

D-sub 9 pin.

1 x RS485 2-wire via 3 pin screw

connector. 2 x USB 2.0.

I/O LocalBus for support up to 12 I/O

Modules - RJ45.

#### **INDUSTRIAL I/O VERSIONS**

#### Integrated I/O:

Standard integrated I/O versions:

#### 2810

16 x opto isolated digital inputs 10-30VDC. 8 x PNP opto isolated digital outputs 10-30VDC. 4 x isolated analogue Inputs 0-10V/0-20mA/4-20mA.

#### 16DIO

16 x opto isolated digital inputs 10-30VDC.

16 x PNP opto isolated digital outputs 10-30VDC.

#### LocalBus I/O interface for I/O Expansion;

Support all Brodersen UCL I/O Expansion boards.

#### **DIGITAL INPUT/OUTPUT**

#### Inputs:

Input voltage activated: 10-30VDC.
Input voltage deactivated: Max. 3VDC.
Input current: 12V DC: Typical 3mA.
24V DC: Typical 6mA.

Input delay: Typical 1ms.

#### Outputs:

External voltage: 10 - 30V DC.

Output voltage drop: Max. 1.5V (output activated)

Output current: Max. 0.5A.

Output peak current: Max. 5A in 1 sec.

Output leakage current (off): Max. 0.5mA.

Output delay: Max. 1ms.

#### **Isolation**

(input or output to electronics, input to output):

2kV AC.

Indicators:

Digital input: One for each digital input,

(red) indicating active input.

Digital output: One for each digital output,

(yellow) indicating active

output.

System: Indicating RTU OK (green).
I/O: Indicating I/O and local bus

OK (green).

Power: Indicating power OK (green).
Run: Indication PLC runtime

running (green).

COM1: Indicating Rx/Tx activity on

COM1.

Misc: Used for various indications.

#### **ANALOG INPUT**

**Inputs:** 4 multiplexed analogue

channels with solid state

multiplexer.

Input configuration: Differential (+/-), flying

capacitor type.

Input measuring ranges: Type no. Voltage Current

.D1 0-10V 0-20mA .D2 4-20mA .D3 0-5V .D6 0-20mA .D7 0-2V

Resolution: 12 bit, 0-4095.

Input impedance: Voltage: D1: 100 kOhm.

D3/D7:50 kOhm.

Current: D1: 500Ohm D2/D6:100 Ohm.

#### Absolute maximum ratings:

Input voltage: ±40V DC.
Input current: ±30mA DC.

Sampling interval: Min. 100 msec.



#### Measuring accuracy:

At -10°-55°C;  $\pm 0.3\% \pm 8$ LSB (typically 0.1%  $\pm 4$ LSB).

**Linearity:** Better than  $\pm$  1LSB.

**Temperature stability:** Better than ± 50ppm/°C

(typical).

Common mode input voltage: Max. ±80V DC.

Common mode rejection

ratio: Min. 60dB (typical 72dB).

Series mode rejection: Min. 30dB (50-120Hz)

Isolation (input to input): 500V.

#### **POWER SUPPLY**

The power supply ratings for the 3 options are;

Power supply type	00	10	30
Supply voltage - nominal	12VDC	115-	24-48VDC
		230VAC/DC	
Supply voltage – absolute	10.8-	90-	20-60VDC
maximum input range	14.8VDC	265VAC/DC	
Mains frequency	DC	40-70Hz	DC
Power consumption (W) –	6W	15W	14W
max.			
Power consumption (W) –	3.6W	5W	5W
typical			
Isolation (V)	0	3750	3750

#### **GENERAL**

#### **Indicators**

LED indicators available for;

Power System Run I/O

COMx

Protection: IP20

Mounting: DIN rail (EN50022) or Wall mounting

(via optional mounting kit)

Housing: Black corrosion protected aluminum

housing.

Dimensions & Weight:

WxHxD: 226x80x80mm in basic version

Weight: Approx: 0.8kg

#### Standards and compatibility - environmental

#### Ambient temperature:

Storage: -40 - +85°C Operation: -20 - +60°C

#### EMC/LVD:

IEC61000-3-2:2000. IEC61000-3-3:1995+A1. EN55022:1998 Class A. EN55024:1998+A1+A2.

EN61000-6-2:2005 (with reference to EN61000-4-2:1995, EN61000-4-3:2002, EN61000-4-4:2004, EN61000-4-5:1995, EN61000-4-6:2007, EN61000-4-

8:1993, EN61000-4-11:2004).

IEC60950-1:2003 Safety requirements for electrical equipment for measurement and control.

#### Climatic:

Dry heat: IEC 60068-2-2, Test Bd, Temp. +55°C, Duration 8h.

Cold: IEC 60068-2-1, Test Ad, Temp. -10°C, Duration 8h. Damp heat: IEC 60068-2-3, Test Ca, Temp. 40°C, RH 95%, Duration 8h.

#### Mechanical:

Vibration: IEC 60068-2-6, Test Fc (sinusoidal), Freq. 10-150Hz, Amp.4g, 5 sweeps in 3 orthogonal axes.

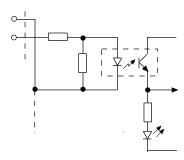
Shock: IEC 60068-2-27 (half sine), Acc. 15g, Pulse time

11msec., 3 x 6 shocks.

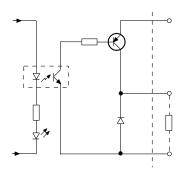


#### **CIRCUIT CONFIGURATION (DIGITAL)**

#### Input

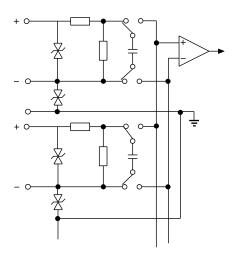


#### Output (PNP type only)



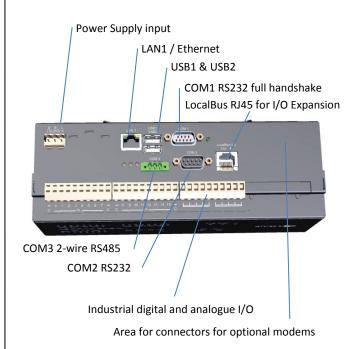
#### **CIRCUIT CONFIGURATION (ANALOGUE)**

#### **Analogue Input**




#### **INTERFACE OVERVIEW**

#### Top view



#### **Bottom view**



Removable SD Card behind cover

NOTE: This data sheet is subject to change without any prior notice!